Our Story

Warrior was founded in 1978 and began manufacturing structural support systems for the grain handling industry including conveyor trusses, support towers, and stair platform systems. After new ownership acquired the company in 2002, Warrior expanded to serve additional industries including feed, mining, food processing, sand and gravel, refining, fertilizer, water treatment, biodiesel and ethanol. Warrior also made a substantial investment in equipment to fabricate structural steel for the construction industry. Warrior received AISC certification from the American Institute of Steel Construction in 2011 as well as CWB certification from the Canadian Welding Bureau that same year. In 2012 Warrior expanded its product line to include bulk weigh systems and hopper cones. In 2016 Warrior again expanded its product line to include material handling equipment.

Located in Hutchinson, Minnesota Warrior manufactures in a state of the art 150,000 square foot facility. Our clients have come to expect Warrior's commitment to providing the highest quality products that are efficiently produced to meet our scheduled demand.

Capacity Chart is based on Champion Series Belt Conveyors

Capacity								
DESCRIPTION	MODEL	400	450	500	550	600	650	700
ВРН	18	4400	4950	5500	6050	6600	7150	7700
	24	7700	8700	9650	10600	11600	12550	13500
	30	12650	14200	15800	17400	18950	20550	24000*
	36	16850	18950	21050	23150	25250	30000*	34000*
	42	27200	30600	34000	37400	40800	44250	52500*
	48	35250	39650	44100	48500	52900	57300	61700
	54	46700	52550	58350	64200	70050	75900	81750
	60	56750	63800	70900	78000	85100	92200	99300
	66	68250	76800	85300	93850	102400	110900	119450
	72	79750	89750	99700	109700	119650	129650	139600
	MODEL	400	450	500	550	600	650	700
СГРН	18	5500	6150	6850	7550	8250	8900	9600
	24	9600	10800	12000	13200	14400	15600	16800
	30	15750	17700	19650	21650	23600	25600	27550
	36	20950	23550	26200	28800	31450	34050	36700
	42	33850	38100	42350	46550	50800	55050	59300
	48	43900	49400	54850	60350	65850	71350	76800
	54	58100	65400	72650	79900	87200	94450	101700
	60	70600	79450	88250	97100	105900	114750	123600
	66	84950	95550	106200	116800	127450	138050	148650
	70		444=00	404400				
	72	99250	111700	124100	136500	148900	161350	173750
	MODEL	400	450	124100 500	136500 550	148900 600	161350 650	700
	MODEL	400	450	500	550	600	650	700
	MODEL 18	400 100	450 100	500 150	550 150	600 150	650 200	700 200
	18 24	400 100 200	450 100 250	500 150 250	550 150 300	600 150 300	650 200 350	700 200 400
	18 24 30	400 100 200 350	450 100 250 400	500 150 250 450	550 150 300 500	600 150 300 550	200 350 600	700 200 400 650
ТРН	18 24 30 36	400 100 200 350 500	450 100 250 400 550	500 150 250 450 600	550 150 300 500 650	600 150 300 550 750	650 200 350 600 800	700 200 400 650 850
ТРН	18 24 30 36 42	400 100 200 350 500 800	450 100 250 400 550 900	500 150 250 450 600 1000	550 150 300 500 650 1100	550 750 1200	650 200 350 600 800 1300	700 200 400 650 850 1400
трн	MODEL 18 24 30 36 42 48	400 100 200 350 500 800 1050	450 100 250 400 550 900 1150	500 150 250 450 600 1000	550 150 300 500 650 1100 1400	550 750 1200 1550	650 200 350 600 800 1300 1700	700 200 400 650 850 1400
ТРН	18 24 30 36 42 48 54	400 100 200 350 500 800 1050 1350	450 100 250 400 550 900 1150 1550	500 150 250 450 600 1000 1300 1700	550 150 300 500 650 1100 1400	150 300 550 750 1200 1550 2050	650 200 350 600 800 1300 1700 2250	700 200 400 650 850 1400 1800 2400
ТРН	18 24 30 36 42 48 54 60	400 100 200 350 500 800 1050 1350 1650	450 100 250 400 550 900 1150 1550	500 150 250 450 600 1000 1300 1700 2100	550 150 300 500 650 1100 1400 1900 2300	150 300 550 750 1200 1550 2050 2500	650 200 350 600 800 1300 1700 2250 2750	700 200 400 650 850 1400 1800 2400 2950
ТРН	18 24 30 36 42 48 54 60 66	400 100 200 350 500 800 1050 1350 1650 2000	450 100 250 400 550 900 1150 1550 1900 2250	500 150 250 450 600 1000 1300 1700 2100 2500	550 150 300 500 650 1100 1400 1900 2300 2800	150 300 550 750 1200 1550 2050 2500 3050	200 350 600 800 1300 1700 2250 2750 3300	700 200 400 650 850 1400 1800 2400 2950 3550
ТРН	18 24 30 36 42 48 54 60 66 72 MODEL 18	400 100 200 350 500 800 1050 1350 1650 2000 2350 400	450 100 250 400 550 900 1150 1550 1900 2250 2650 450 100	500 150 250 450 600 1000 1300 1700 2100 2500 2950 500	550 150 300 500 650 1100 1400 1900 2300 2800 3250 550	150 300 550 750 1200 1550 2050 2500 3050 3550 600	650 200 350 600 800 1300 1700 2250 2750 3300 3850	700 200 400 650 850 1400 1800 2400 2950 3550 4150 700
ТРН	18 24 30 36 42 48 54 60 66 72 MODEL 18 24	400 100 200 350 500 800 1050 1350 1650 2000 2350 400 100 200	450 100 250 400 550 900 1150 1550 1900 2250 2650 450 100 200	500 150 250 450 600 1000 1300 1700 2100 2500 500 100	550 150 300 500 650 1100 1400 1900 2300 2800 3250 550 150 250	150 300 550 750 1200 1550 2050 2500 3050 3550 600 150 300	200 350 600 800 1300 1700 2250 2750 3300 3850 650 150 300	700 200 400 650 850 1400 1800 2400 2950 3550 4150 700 200 350
ТРН	18 24 30 36 42 48 54 60 66 72 MODEL 18 24 30	400 100 200 350 500 800 1050 1350 1650 2000 2350 400 100 200 300	450 100 250 400 550 900 1150 1550 1900 2250 2650 450 100 200 350	1500 150 250 450 600 1000 1300 1700 2100 2500 500 100 250 400	550 150 300 500 650 1100 1400 1900 2300 2800 3250 550 150 250 450	150 300 550 750 1200 1550 2050 2500 3050 3550 600 150 300	200 350 600 800 1300 1700 2250 2750 3300 3850 650 150 300 550	700 200 400 650 850 1400 1800 2400 2950 3550 4150 700 200 350 600
ТРН	18 24 30 36 42 48 54 60 66 72 MODEL 18 24 30 36	400 100 200 350 500 800 1050 1350 1650 2000 2350 400 100 200 300 450	450 100 250 400 550 900 1150 1550 1900 2250 2650 450 100 200 350 500	500 150 250 450 600 1000 1300 1700 2100 2500 500 100 250 400 550	550 150 300 500 650 1100 1400 1900 2300 2800 3250 550 150 250 450 600	150 300 550 750 1200 1550 2050 2500 3050 3550 600 150 300 500 650	200 350 600 800 1300 1700 2250 2750 3300 3850 650 150 300 550 700	700 200 400 650 850 1400 1800 2400 2950 3550 4150 700 200 350 600 750
	18 24 30 36 42 48 54 60 66 72 MODEL 18 24 30 36 42	400 100 200 350 500 800 1050 1350 1650 2000 2350 400 100 200 300 450 700	450 100 250 400 550 900 1150 1550 1900 2250 2650 450 100 200 350 500 800	1500 150 250 450 600 1000 1300 1700 2100 2500 2950 500 100 250 400 550 900	550 150 300 500 650 1100 1400 1900 2300 2800 3250 550 150 250 450 600 1000	150 300 550 750 1200 1550 2050 2500 3050 3550 600 150 300 500 650	200 350 600 800 1300 1700 2250 2750 3300 3850 650 150 300 550 700 1150	700 200 400 650 850 1400 1800 2400 2950 3550 4150 700 200 350 600 750 1250
МТРН	MODEL 18 24 30 36 42 48 54 60 66 72 MODEL 18 24 30 36 42 48	400 100 200 350 500 800 1050 1350 1650 2000 2350 400 100 200 300 450 700 950	450 100 250 400 550 900 1150 1550 1900 2250 2650 450 100 200 350 500 800 1050	500 150 250 450 600 1000 1300 1700 2100 2500 2950 500 100 250 400 550 900 1150	550 150 300 500 650 1100 1400 1900 2300 2800 3250 550 150 250 450 600 1000 1300	600 150 300 550 750 1200 1550 2050 2500 3050 3550 600 150 300 650 1100 1400	650 200 350 600 800 1300 1700 2250 2750 3300 3850 650 150 300 550 700 1150 1550	700 200 400 650 850 1400 1800 2400 2950 3550 4150 700 200 350 600 750 1250 1650
	18 24 30 36 42 48 54 60 66 72 MODEL 18 24 30 36 42	400 100 200 350 500 800 1050 1350 1650 2000 2350 400 100 200 300 450 700 950 1250	450 100 250 400 550 900 1150 1550 1900 2250 2650 450 100 200 350 500 800 1050 1400	500 150 250 450 600 1000 1300 1700 2100 2500 2950 500 100 250 400 550 900 1150 1550	550 150 300 500 650 1100 1400 1900 2300 2800 3250 550 150 250 450 600 1000 1300 1700	600 150 300 550 750 1200 1550 2050 2500 3050 3550 600 150 300 650 1100 1400 1850	650 200 350 600 800 1300 1700 2250 2750 3300 3850 650 150 300 550 700 1150 1550 2050	700 200 400 650 850 1400 1800 2400 2950 3550 4150 700 200 350 600 750 1250
	MODEL 18 24 30 36 42 48 54 60 66 72 MODEL 18 24 30 36 42 48	400 100 200 350 500 800 1050 1350 1650 2000 2350 400 100 200 300 450 700 950	450 100 250 400 550 900 1150 1550 1900 2250 2650 450 100 200 350 500 800 1050	500 150 250 450 600 1000 1300 1700 2100 2500 2950 500 100 250 400 550 900 1150	550 150 300 500 650 1100 1400 1900 2300 2800 3250 550 150 250 450 600 1000 1300	600 150 300 550 750 1200 1550 2050 2500 3050 3550 600 150 300 650 1100 1400	650 200 350 600 800 1300 1700 2250 2750 3300 3850 650 150 300 550 700 1150 1550	700 200 400 650 850 1400 1800 2400 2950 3550 4150 700 200 350 600 750 1250 1650
	18 24 30 36 42 48 54 60 66 72 MODEL 18 24 30 36 42 48 54	400 100 200 350 500 800 1050 1350 1650 2000 2350 400 100 200 300 450 700 950 1250	450 100 250 400 550 900 1150 1550 1900 2250 2650 450 100 200 350 500 800 1050 1400	500 150 250 450 600 1000 1300 1700 2100 2500 2950 500 100 250 400 550 900 1150 1550	550 150 300 500 650 1100 1400 1900 2300 2800 3250 550 150 250 450 600 1000 1300 1700	600 150 300 550 750 1200 1550 2050 2500 3050 3550 600 150 300 650 1100 1400 1850	650 200 350 600 800 1300 1700 2250 2750 3300 3850 650 150 300 550 700 1150 1550 2050	700 200 400 650 850 1400 1800 2400 2950 3550 4150 700 200 350 600 750 1250 1650 2200

Mailing Address: 1145 5th Avenue SE

Hutchinson, MN 55350

Warrior Mfg., LLC Ph: 320-587-5505

Fax: 320-587-3040 E-mail: sales@warriormfgllc.com

www.warriormfgllc.com



* 2" BELT EDGE DISTANCE

Capacities based on a material density of 48 pounds per cubic foot



www.warriormfgllc.com



SQUARE PRIMARY LOADERS (Variety of liners available)

INSPECTION DOOR ON TAIL

ENCLOSED BELT CONVEYOR

OPTIONS

Motors and Drives Two-Way Heads **Urethane or Ceramic Tile Lining Intermediate Discharges Movable Plow Safety Switches Reversing Conveyors Inlet Gates Catwalks and Towers**

INSPECTION DOOR

SOR-SC-FR RUBBER BELT

7GA HOT-DIPPED

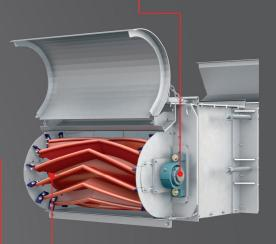
GALVANIZED HEAD

INSPECTION DOORS ON PRIMARY LOADER

1- 1/4" FLANGE BEARING

REINFORCED SIDE PANELS

7GA HOT-DIPPED GALVANIZED TAIL SECTION SPEED SENSOR



MINE DUTY CHEVRON PULLEY WITH **RELOADING FLIPPERS**

1.25" ACME THREADED TAKE-UP AND 1.25" ACME THREADED GUIDE

PLUG SWITCH

REMOVABLE HOOD (Variety of liners available)

HEAD PULLEY WITH LAGGING

PRESS FIT SHAFT SEALS WITH RETAINING PANELS

CONCENTRIC LOCKING BEARINGS WITH JACK BOLTS

VERTICAL

BEARING MOUNTS SECONDARY GUARDING

ON HEAD BEARINGS

5 long covers, tool access for safety as standard Upper support channel to stabilize sides, and also support and seal lids

Champion Series

INSPECTION DOORS ON PRIMARY LOADERS



Triple seal idler arrangement separates bearings from hazardous conveyor environment

All brackets are external to eliminate internal buildup

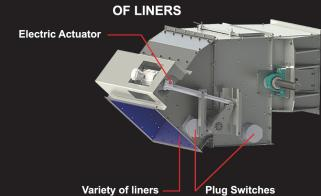
Idlers are adjustable for tracking

1-1/4 Diameter threaded Stub Shafts With locking retainer


Externally mounted bearings with additional seal for bearing

6" heavy duty idlers

TWO-WAY HEAD WITH A VARIETY



Configurations



SPOOL TYPE

Primary loader with variety of liner

Adjustable Loader Skirts

1/2" Anti-Static UHMW Bottom

Precision machined hubs ensure flat 6" idlers roll true and center safety tube protects belt from idler failure

Vertical flange for side panel bottom connection allows bottom to be removed without removing legs making liner changes quicker

Floating, long life, thick antistatic UHMW return liner will not warp with temperature changes